

Angewandte Physik - Experimentelle Biophysik

Prof. Dr. Gerd Ulrich Nienhaus*

Institute of Applied Physics (also Institute of Nanotechnology, Institute of Biological and Chemical Systems), Karlsruhe Institute of Technology (KIT) Department of Physics, University of Illinois at Urbana-Champaign, USA



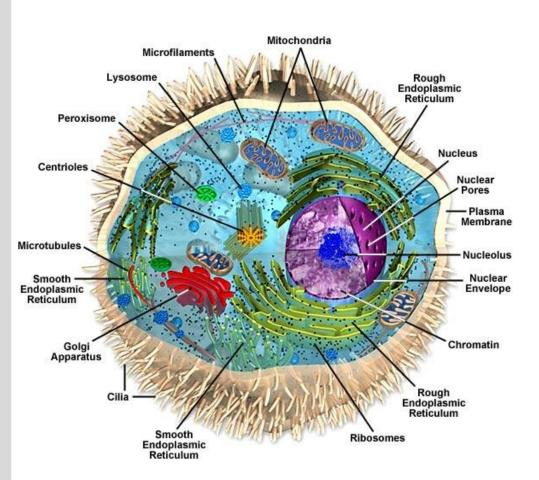
Physikhochhaus



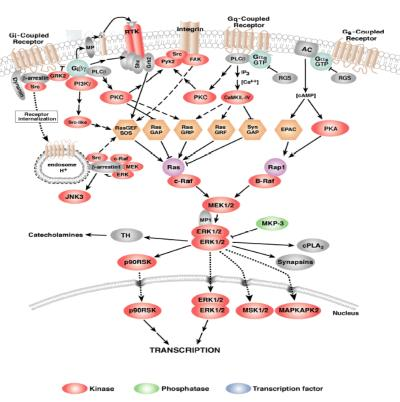
CFN-Gebäude

Aim: Understanding Life at the Cellular/Organismal Level on a Molecular Basis





Cellular Information Networks




in vitro \leftrightarrow in vivo

http://micro.magnet.fsu.edu/cells/animals/animalmodel.html

Approach: High Performance Fluorescence Imaging (Hardware / Software development)





Super-resolution singlemolecule localization microscopy





Super-resolution 2D / 3D STED nanoscopy

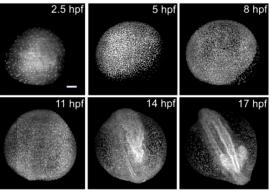




Confocal **STED**

Light sheet microscopy (organismal imaging)

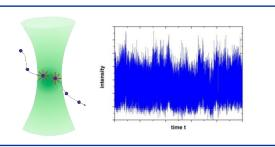




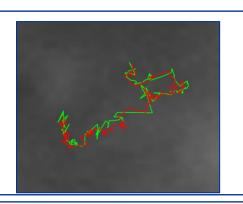
Beyond Imaging – Quantitative Microscopy



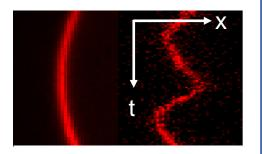
Fluorescence Correlation Spectroscopy



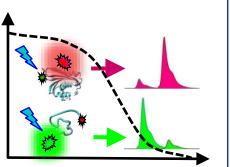
Single Particle Tracking



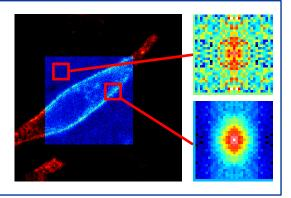
Scanning
Fluorescence
Correlation
Spectroscopy



Förster
Resonance
Energy
Transfer



Raster
Image
Correlation
Spectroscopy





- diffusion coefficients
- concentrations
- protein-protein interactions (receptor-ligand affinities)
- signalosome formation: dynamics, composition, ...

Current Research Topics

Cell-cell communication

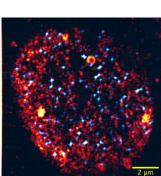
Cell membrane repair

RNA imaging in cells

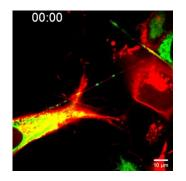
Super-resolution imaging of

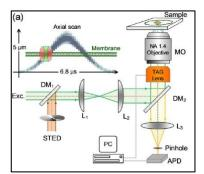
gene activity in cell nuclei



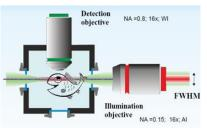












Bachelor/master thesis topics typically involve the development of new microscopy hardware and/or software for device control or data analysis as well as biophysics experiments. There is a considerable breadth of topics, and all thesis projects are embedded in our ongoing research. Candidates work closely alongside PhD students or Postdocs for best day-to-day guidance. The exact topic is arranged with the student to accommodate his/her interests as well as our research needs.